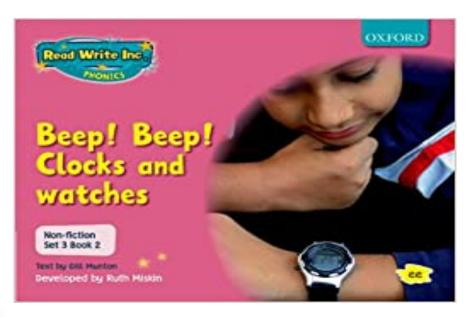
PINK











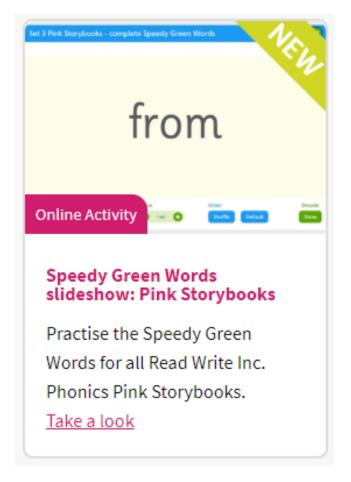
Daily Speed Sounds – Set 3

• Every day, watch the Set 2 speed sounds lesson available on Youtube

https://www.youtube.com/channel/UCo7fbLgY2oA cFClg9GdxtQ

• Set 2 lessons show at 10.30am, from Monday to Friday. Each one is around ten minutes long and available for 24 hours.

Daily Speedy Green words



Scroll down on the Oxford Own RWI page, until you find Set 2 Speedy Green Words Powerpoint: Pink Storybooks

https://home.oxfordowl.co.uk/reading/reading-schemes-oxford-levels/read-write-inc-phonics-guide/

Daily Reading Activities

	Reading Activity					
	 Speed Sounds from the story book 					
Monday	Story Green words					
	Red words					
Tuesday	Introduction by parent					
Tuesday	First read by child					
Wednesday	Vocabulary check					
weunesuay	Jump in					
Thursday	Jump in					
Thursday	Second read by child					
Friday	Third read by child					
rillay	Think about the story/Questions					

• Find the book on the Oxford Owl eBook page. If not on the website, it will be scanned in on the next few slides.





Speed Sounds

Consonants

Ask children to say the sounds.

f	l	m	n	r	s	V	Z	sh	th	ng
ff	ll	mm	nn	rr	ss	ve	zz			nk
	le		kn		se		se			
					ce		s			

b bb						ch tch

Each box contains one sound but sometimes more than one grapheme. Focus graphemes for this story are **circled**.



Vowels Ask children to say the sounds in and out of order.

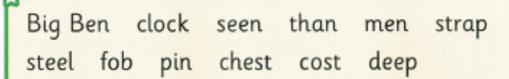
а	е	i	0	u	ay	66	igh	ow
	ea					y		
at	hen.	In	on	up	day	see	high	blow

00	00	ar	or	air	ir	ou	oy
200	look	car	for	fair	whirl	shout	boy



Story Green Words Ask children to read the words first in Fred Talk and then say the word.





Ask children to say the syllables and then read the whole word.

pock et

Ask children to read the root first and then the whole word with the suffix.

plant → plants screen → screens





Vocabulary Check

Discuss the meaning (as used in the non-fiction text) after the children have read the word.


	definition
hands	the hands on a clock are the two straight parts that point to the numbers to show what the time is.
	The shorter hand points to the hours and the longer hand points to the minutes.
Big Ben	the large bell in a very tall clock tower in London (in general speech, the clock tower is also referred to as Big Ben)
fob watch	this watch doesn't have a strap so you can carry it in your pocket or on a chain


Red Words

Ask children to practise reading the words across the rows, down the columns and in and out of order clearly and quickly.

you	your	water	longer*
or*	these*	watch	the
are	ľve	so	her
of	some	want	she

^{*} Red Word in this book only

















Questions to talk about

Ask children to TTYP for each question using 'Fastest finger' (FF) or 'Have a think' (HaT).

p.9 (FF) What can a clock do in the morning?

p.11 (FF) What is special about Big Ben?

p.14 (FF) Where can you keep a fob watch?

pp.13-14 (HaT) What is the main difference between these two watches?

o.16 (FF) What can you do with the watch on this page?

Hold a Sentence - Wednesday



The clock gets you up.

Check

capital letter T



full stop. cl

 Hide the sentence so your child doesn't copy it! Remind them of the items in the check list.

Hold a Sentence - Friday



I have a black clock.

Check



 Hide the sentence so your child doesn't copy it! Remind them of the items in the check list.